

IC Market Tracking® Air Treatment Products in Europe 2020

What Do You Get - Your Benefits at a Glance Content of the Report



Benefits

Market Data, Insights and Expertise...



MARKET ANALYSIS

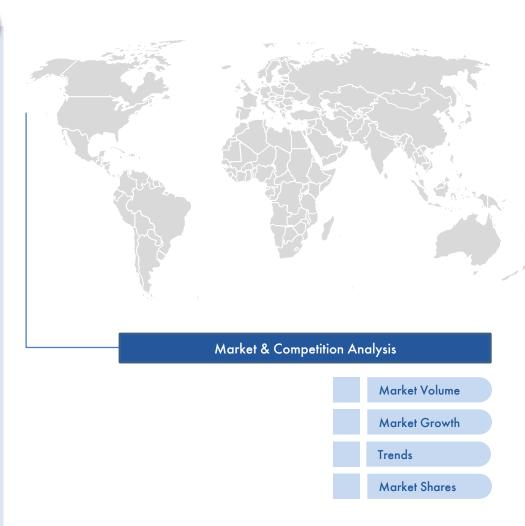
- Historical market data from 2016 2019 for the total market development as well as
 - Function Type
 - Capacity Class
- Forecasts from 2020 2023 for the total market as well as each analyzed product group and segment
- Annually updates of the data

COMPETITION ANALYSIS

- Market shares of the top players for 2018/19
 - Market Shares on the total market in value and quantity
 - Market Shares per product groups and segments in quantity

MARKET DRIVERS

- Analysis of the most relevant market drivers such as GDP, disposable incomes, public spending, labor market, demographics, etc.
- Continuous updates of the data



What Do You Get - Your Benefits at a Glance Presentation of the Data and Deliverables



Benefits

Market Intelligence Tool Access and Deliverables



ONLINE-COCKPITS

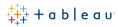
- Online Dashboard-Tool including all data of the report enabling your individual and specific analysis
- User-friendly and intuitive operation of the dashboards
- Online access to the dashboards with all devices (PC, Laptops, Smartphone, Tablet, ...) everywhere, every time
- Download and extract of the data from the dashboards

EXECUTIVE REPORTS

- PDF report including key facts of the report and background information about forecasts, trends and the competitive landscape
- Infographics summarizing the market and providing regional comparisons and contrasts



Market Intelligence Tool and Reports



Online Dashboards



Executive Reports

Market Structure



IC Market-Tracking® Air Treatment Products in Europe 2020

Austria Bulgaria Hungary Poland Italy Germany

UK France

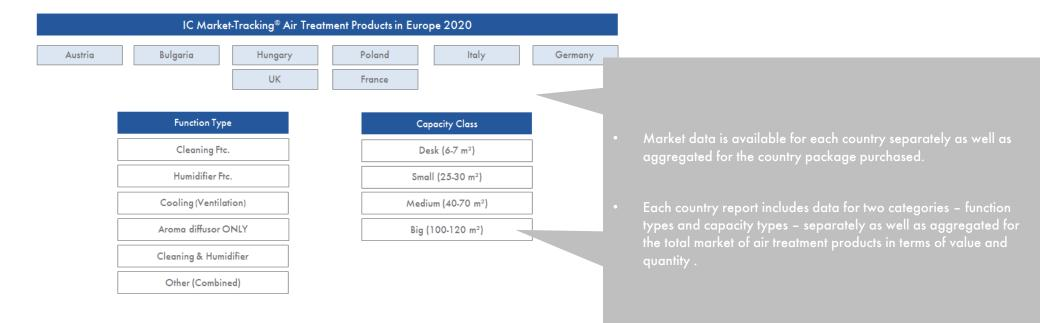
Cleaning Ftc. Humidifier Ftc. Cooling (Ventilation) Aroma diffusor ONLY Cleaning & Humidifier Other (Combined)

Capacity Class
Desk (6-7 m²)
Small (25-30 m²)
Medium (40-70 m²)
Big (100-120 m²)

The Study contains Market Forecast for each segment for next 3 years and Market Shares of Top Players for past 2 years.







The Unique Mix of Methods and Approaches for Reliable Market Analysis



Methodology



The analysis measures Sell-In data. Sales from the manufacturer to the first distribution partner. OEMs are not taken into account.



Basis of the analysis are surveys electronic questionnaires and telephone interviews - with the most important manufacturer as well as interviews with industry experts.



Industry relevant market drivers are taken into account in a market calculation model to determine the total market volume and forecasts.

The strong focus on interviews within the industry is clearly our USP "Only who talks with the industry knows what's going on!"

The Market Intelligence Tool Dashboards - The Best Way to Work with Data



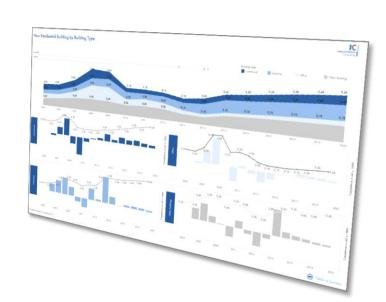
IC Cockpit

A picture says more than 1000 words

 Complex correlations are visualized in the form of geo-, tree maps, bars etc.

Interactive Dashboards

 Use interactive dashboards for quick implementation of the data, for potential estimations, for sales control, for success measurement etc.



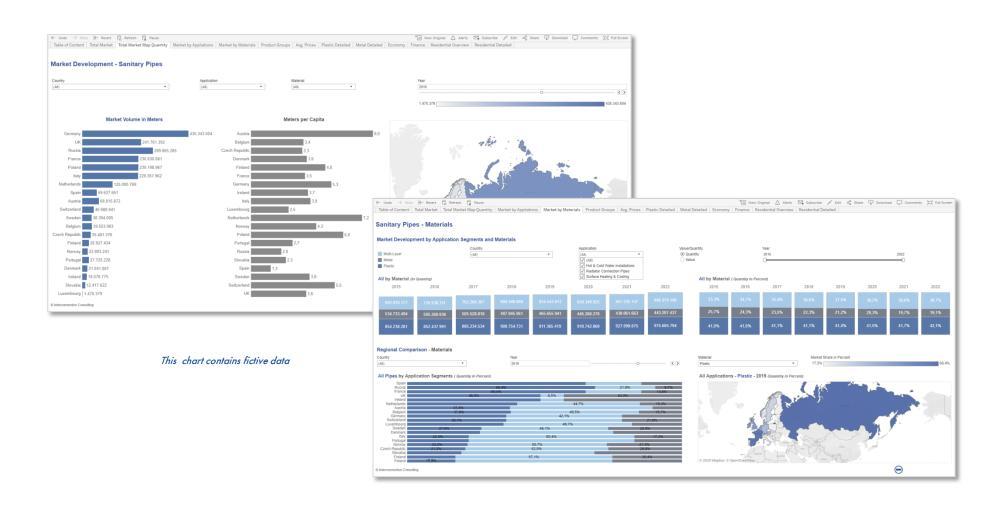
Easy online accesibility

- Market data are available wherever you have internet access
- You can also export the data as .jpg, .csv or .pdf file

Sample Cockpits for Market Analysis Data



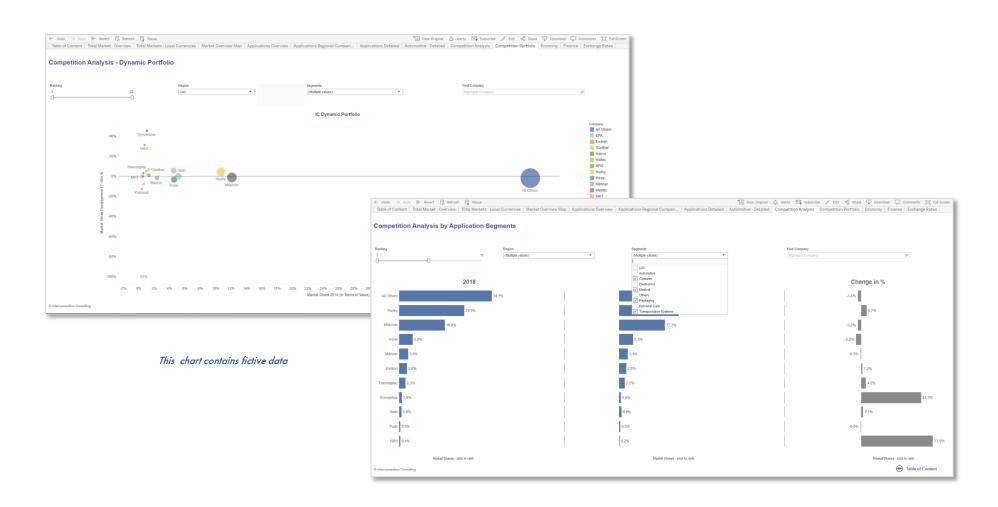
IC Cockpit



Sample Cockpits for Competition Data



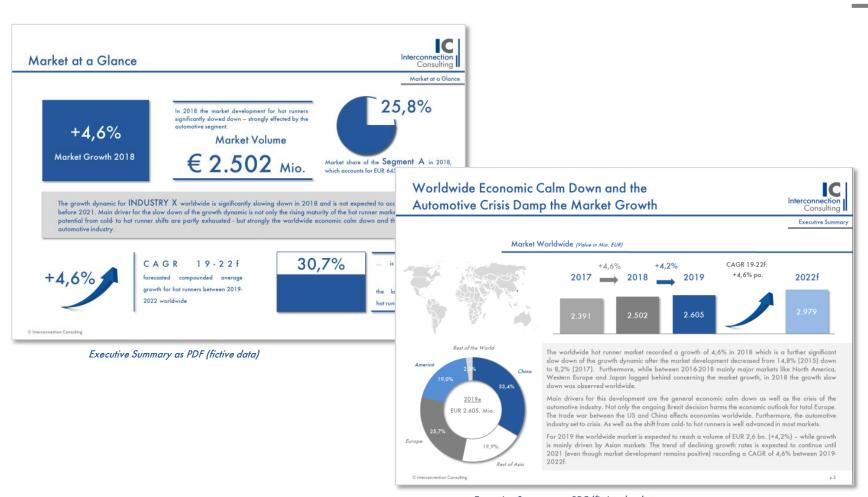
IC Cockpit



Additional Deliverables - Executive Summary



Sample Charts



Executive Summary as PDF (fictive data)

Investment Plan for Your Market Research



IC Market Tracking[®] Air Treatment Products in Europe 2020

Prices & Conditions



* Subscription: 25% price advantage compared to single issue. The subscription can be cancelled after two purchases of the study, but not later than 31st December in the year in which the last study has been received. If the subscription is not cancelled, it is automatically extended by one more year. The price is the individual price for each year. Price changes must be announced by Interconnection at least six weeks before 31st December.

The price includes access to an online dashboard for 12 months in case of single issue or for the duration of the subscription in case of an subscription.



References

"Long-term experience and deep understanding of different markets assure the quality of IC studies."

Mr. Bernd Blümmers

Directeur General, Saint-Gobain Solar Systems, Central-Europe, Aachen



















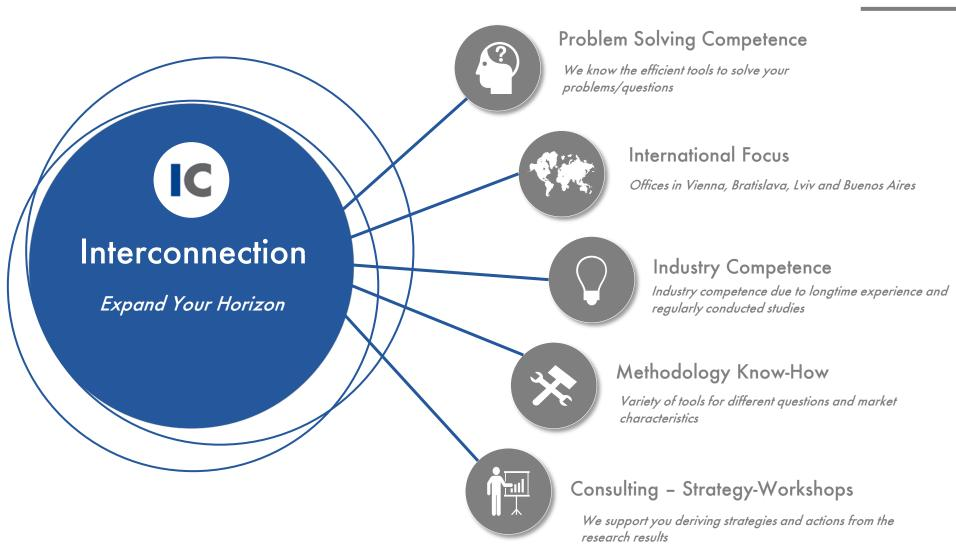




Interconnection Provides Data for Corporate Decisions



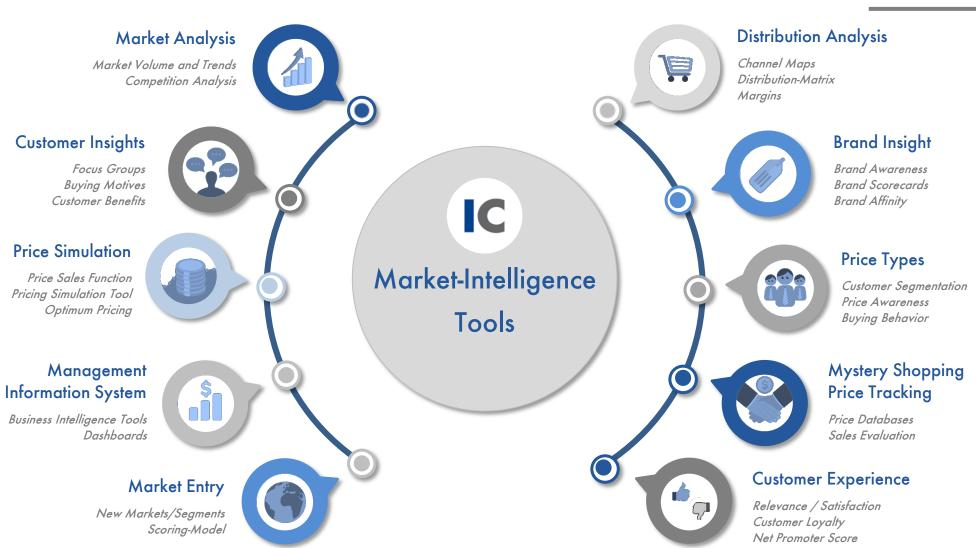
Interconnection



Our Market-Intelligence Tools



Interconnection





If there are any questions please do not hesitate to contact us!

Interconnection Consulting

Dostojevskeho rad 11, SK-811 09 Bratislava

Saša Spiridonov – Senior Consultant

Tel: +43 1 375 00 15 13

Fax: +43 1 585 46 23 30

spiridonov@interconnectionconsulting.com


Jan Hudak - Managing Director

Tel: +43 1 375 00 15 12

Fax: +43 1 585 46 23 30

hudak@interconnectionconsulting.com

Interconnection Consulting
Vienna • Bratislava • Lviv • Buenos Aires • Oberstdorf
www.interconnectionconsulting.com



© Interconnection \$.15

FAX: +43 1 585 46 23 30

E-Mail: spiridonov@interconnectionconsulting.com



Yes, we would like to order the IC Market Tracking® Air Treatment Products in Europe 2020

(Please, print out the order form and mark your desired products)

Please choose from the available	countries		
□ Austria □ Bulgaria	☐ Hungary ☐ France	☐ Germany ☐ Italy	□ Poland □ UK
☐ Single Issue (+25%)			
☐ 4 Countries Package			
		Single Issue	Subscription*
25% price advantage			✓
IC Cockpit – Online Dashboard Solut	tion	✓	✓
Full Flexibility – Within the sum of the country reports can be changed with			✓
Web-Conference with the analyst free	e of charge		✓
Billing Addres		Delivery A	
(please fill in the data completely) Company:		(necessary if different from	
Name:		Name:	
Address:		Address:	
Post Code/Zip:		Post Code/Zip:	
Country:		Country:	
VAT identification number:			
E-Mail:		E-Mail:	
Date N	Name	Signatur	e

FAX: +43 1 585 46 23 30

E-Mail: spiridonov@interconnectionconsulting.com



*Subscription:

The price is the individual price for at least two orders of the study (order year and the following year). Price changes must be announced by Interconnection at least six weeks before 31st December. The subscription can be cancelled after two purchases of the study, but not later than 31st December in the year in which the last study has been received. If the subscription is not cancelled, it is extended by one more year.

The price includes access to an online dashboard for 12 months in case of single issue or for the duration of the subscription in case of a subscription.

General Terms of Business

Payable on receipt of invoice without discount.

Any disputes arising will be settled before a competent court of law in Vienna. We apply Austrian law.

The report purchased is based on a specific methodology, which description is available for the customer on request and which fulfillment is the basis of this contract.

We claim copyright protection for the work. Distribution to third parties, duplication, publication or revision, even in part, is not permitted. In case of violation the company or persons placing the order agrees to pay a contract penalty of one hundred thousand Euros in each case.

All prices shown exclude sales tax.

Interconnection reserves the right to use the clients' logo as reference until written revocation.