





## IC Market Tracking®

Office Furniture in Europe 2021

www.interconnectionconsulting.com

## What Do You Get - Your Benefits at a Glance Content of the Report



**Benefits** 

#### Market Data, Insights and Expertise...



#### **MARKET ANALYSIS**

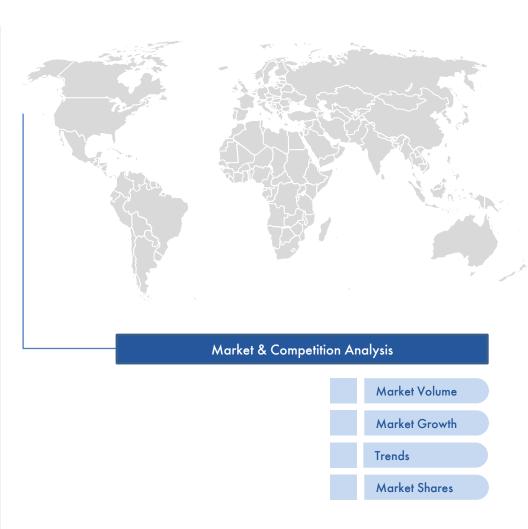
- Historical market data from 2017 2020 for the total market development as well as
  - Product Groups
  - Price Segments
  - Customer Segments
  - Distribution Channels
- Forecasts from 2021 2024 for the total market as well as each analysed segment and subsegment

#### **COMPETITION ANALYSIS**

- Market shares of the top players for 2019/20
  - Market Shares on the total market in terms of value and quantity
  - Market Shares per product groups in terms of value and quantity

#### **MARKET DRIVERS**

- Analysis of the most relevant market drivers such as GDP, disposable incomes, public spending, labour market, demographics, retail market.
- Continuous updates of the data



## What Do You Get - Your Benefits at a Glance Presentation of the Data and Deliverables



**Benefits** 

#### Market Intelligence Tool Access and Deliverables



#### **ONLINE-COCKPITS**

- Online Dashboard-Tool including all data of the report enabling your individual and specific analysis
- User-friendly and intuitive operation of the dashboards
- Online access to the dashboards with all devices (PC, Laptops, Smartphone, Tablet, ...) everywhere, every time
- Download and extract of the data from the dashboards

#### **EXECUTIVE REPORTS**

- Executive report including key facts of the report and background information about forecasts, trends and the competitive landscape
- Infographics summarizing the market and providing regional comparisons and contrasts already integrated within Tableau

#### **RAW DATA -TABLES**

- Downloadable tables from MIS as xlxs. cvs. jpg. or other formats for your own integration
  - Graphs
  - Raw Data



Market Intelligence Tool and Reports



Online Dashboards

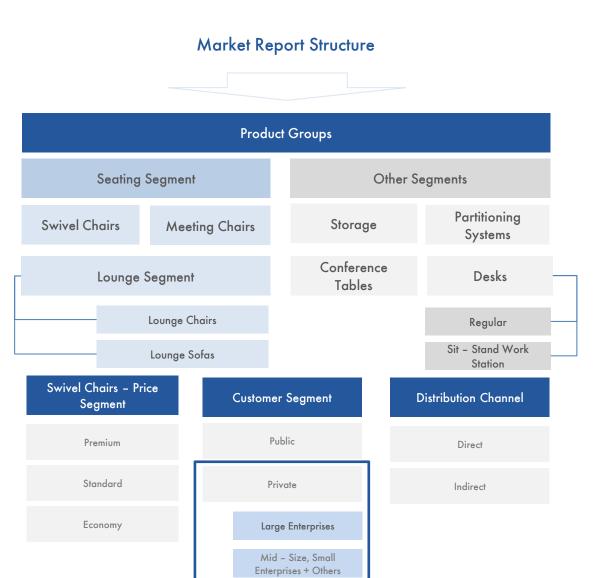
**Executive Reports** 

Pivot Tables

## IC Market-Tracking® Office Furniture in Europe 2021



Market Structure



#### **Available Countries**



- For every market segment analysed the overall market during the previous two years and additionally make a forecast for the next 3 years.
- Turnover is stated in Mio. EURO. Turnover values are always net-turnover values (not list-prices), including rebates. Quantity in 1.000 Units means number of Furniture sold. Quantity data is stated for seating segment only.

## Market Structure - Interpretation



#### Market Report Structure **Product Groups** Seating Segment Other Segments Partitioning Swivel Chairs Meeting Chairs Storage Systems Conference Lounge Segment Desks Lounge Chairs Regular Sit - Stand Work Lounge Sofas Station Swivel Chairs - Price Distribution Channel **Customer Segment** Premium Standard Indirect Large Enterprises Mid - Size, Small Enterprises + Others



(not list-prices), including rebates. Quantity in 1.000 Units means number of

Furniture sold. Quantity data is stated for seating segment only.

- Market data are available for each country separately as we as aggregated for the package purchased.
- Each country report includes data for office furniture by product groups, price segments, customer segments and distribution channels separately as well as aggregated for the total market of office furniture in terms of value.
  - Product groups are broken down into two main categories:
    - seating segment swivel chairs, meeting chairs and lounge segment, which is divided into two more categories.
    - other segments storage, partitioning, conference tables and desks, which is divided into two more categories.
  - Price segments are shown only for segment of swive chairs
  - Data for seating segment is shown in terms of value and avantity as well.

### **Definitions and Demarcation**



**Definitions** 

#### **Product Groups**

Seating Segment

The data is presented in terms of value and quantity

Swivel Chairs

Swivel Chairs

**Meeting Chairs** 

Folding chairs for large meetings and arm or easy chairs for conference rooms

Lounge Segment

Including reception / break room area chairs and sofas

Lounge Chairs

Lounge Sofas

2 Other

The data is presented in terms of value

Storage

Cupboards, filing cabinets, mobile and fixed pedestals, containers, partitions and bookcases - neither hanging files nor other office material.

Conference Tables

Tables not used as permanent work place and used by multiple people (also called meeting tables).

**Partitioning Systems** 

Panels, space divisions, desk mounted screens produced by office furniture manufacturers

Turnover is stated in Mio. EURO. Turnover values are always net-turnover values (not list-prices), including rebates.

Quantity in 1.000 Units means number of Furniture sold.

For every market segment analysed the overall market during the previous two years and additionally make a forecast for the next 3 years.

- Furniture sold to private persons through B2C channel is NOT counted. (e.g. IKEA furniture) Kitchen Furniture, School Furniture are also excluded from the study-
- Please note, office furniture sold as B2B, even from large furniture stores is still considered. E.g. IKEA B2B in Nordics.
- Manufacturers of Partitioning Systems only are not included (they are covered by a separate survey).

p.6

### **Definitions and Demarcation**



**Definitions** 



Excluding pedestals and all types of screens (e.g. desk-up and system).

A piece of furniture with a flat table-style work surface used in the office space.

A sit/stand desk allows the user to alternate between sitting and standing by being able to lower or raise the work (desk) platform.

#### Swivel Chairs - Price Segment

The data is stated in terms of value.

Premium

500,-€+

Standard

200 - 499,-€

Economy

less than 200,-€

#### Distribution

The data is stated in terms of value.

Direct

Selling refers to selling products directly to the consumer in a non-retail environment, also to selling through own branches / sales representatives (it concerns only sales through B2B). Online sales are also included.

Indirect

Sales through all other intermediaries (specialized dealers, wholesalers, other retailers, internet - shops)

### **Definitions and Demarcation**



**Definitions** 

Customer	<u>^</u> .	
( listomar	Seament	
Costolliel	oeginen	

Public

Private

**Large Enterprises** 

Mid - Size ,Small Enterprises + Others The data is stated in terms of value.

Organizations and institutions that are run by government, e.g. tax offices, treasury offices, labor offices local regulation and administration offices etc. Public sector also includes voluntary sector, e.g. charities and other nonprofit organizations. The segment excludes schools, universities, hospitals.

Privately-owned companies broken down by sub-segments based on number of employees:

250 employees or more

Less than 249 employees. Office Furniture purchase for home offices / remote work.

Private segment excludes hotels and restaurants.

## The Unique Mix of Methods and Approaches for Reliable Market Analysis



Methodology



The analysis measures Sell-In data. Sales from the manufacturer to the first distribution partner. OEMs are not taken into account.



Basis of the analysis are surveys electronic questionnaires and telephone interviews - with the most important manufacturers as well as interviews with industry experts.



Industry relevant market drivers are taken into account in a market calculation model to determine the total market volume and forecasts.

The strong focus on interviews within the industry is clearly our USP "Only who talks with the industry knows what's going on!"

## The Market Intelligence Tool Dashboards - The Best Way to Work with Data



IC Cockpit

A picture says more than 1000 words

• Complex correlations are visualized in the form of geo-, tree maps, bars etc.

Interactive Dashboards

 Use interactive dashboards for quick implementation of the data, for potential estimations, for sales control, for success measurement etc.



- Market data are available wherever you have internet access
- You can also export the data as .jpg, .csv or .pdf file



## Usability of the Market Intelligence Tool

Let's Put it in a Video...



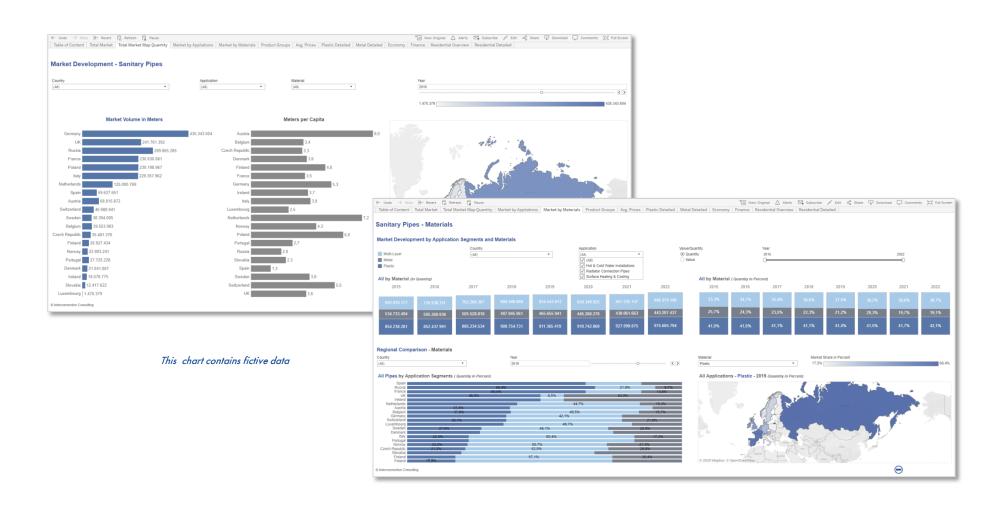
IC Cockpit



## Sample Cockpits for Market Analysis Data



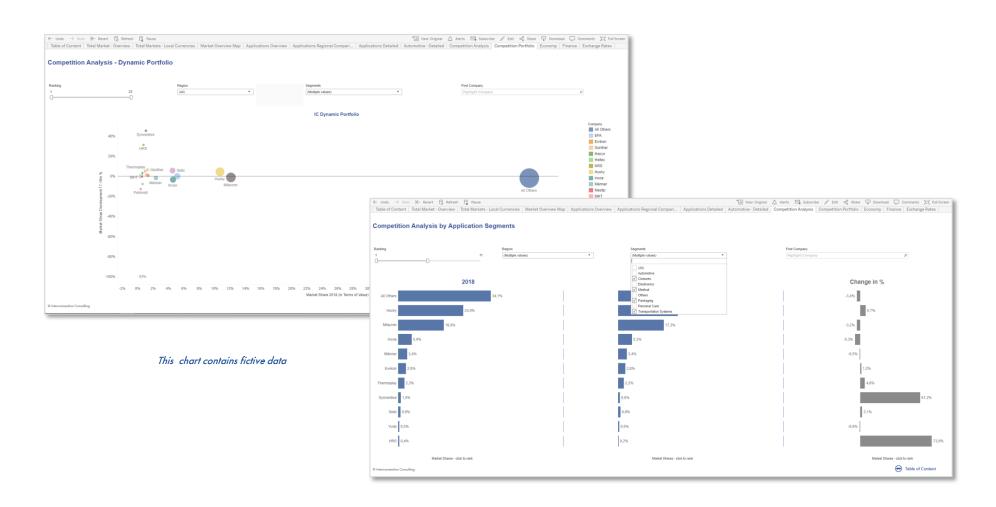
IC Cockpit



## Sample Cockpits for Competition Data



IC Cockpit



# Additional Deliverables Executive Summary and Pivot-Tables



Sample Charts



Pivot-Table including all raw data as MS-Excel file (fictive data)

### Investment Plan for Your Market Research



IC Market Tracking® Office Furniture in Europe 2021

**Prices & Conditions** 

	Subscription*	Single Issue
Single Country	€ 1.950,-	
Western Europe	€ 9.900,-	Laues
Central & Eastern Europe	€ 7.900,-	+25% for Single Issues
All Countries	€ 15.999,-	420
10 Countries Package	€ 8.900,-	
Western Europe	<ul> <li>Belgium &amp; Luxembourg</li> <li>Denmark</li> <li>Germany</li> <li>Finland</li> <li>Switzerland</li> </ul>	France Norway  UK Austria  Italy Spain  Netherland Sweden
Western Europe  Central & Eastern Europe	Poland Slovakia Slovenia Czech Republic Romania	Hungary   Other countries on Request  Bulgaria  Russia  Ukraine

- IC Subscription: 25% price advantage compared to single issue. The subscription can be cancelled after two purchases of the study, but not later than 31st December in the year in which the last study has been received. If the subscription is not cancelled, it is extended by one more year. The price is the individual price for at least two orders of the study (order year and the following year). Price changes must be announced by Interconnection at least six weeks before 31st December.
- Minimum 2 countries possible to purchase.
- In case of purchase exceeding € 5.000,- (net), the price of Tableau cockpit (Software for Online Dashboards) is included as well as for any subscription order exceeding 2 countries or regions. For all other options, license costs for Tableau cockpits are € 500,- per license per year.
- The price includes access to an online dashboard for 12 months in case of single issue or for the duration of the subscription in case of an subscription.

p.15

## Selected References for our Market Reports



References

"IC is a constant tutor in the evaluation of markets and offers a helpful decision basis."

Mr. Bernd Blümmers General Manager, Saint-Gobain Solar Systems Central Europe



















**Knoll** International



SCHAERFAG











INTERNATIONAL









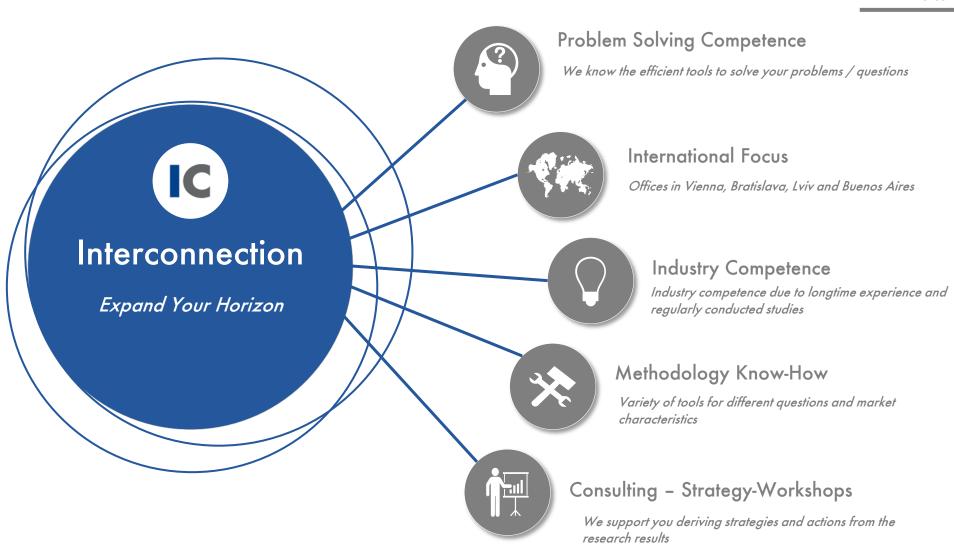




## Interconnection Provides Data for Corporate Decisions



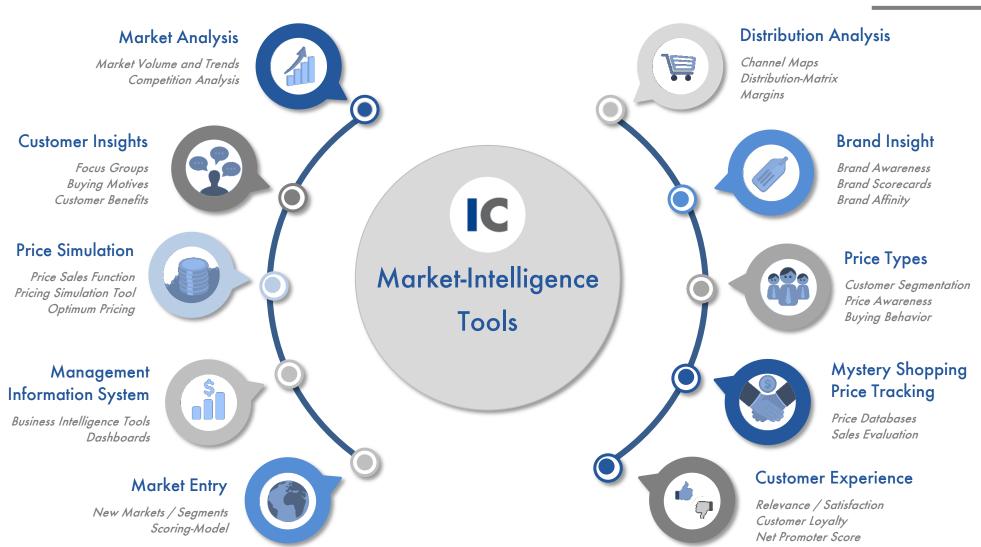
Interconnection



## Our Market-Intelligence Tools



Interconnection





If there are any questions please do not hesitate to contact us!

#### **Interconnection Consulting**

Dostojevskeho Rad 11, SK-811 09 Bratislava

Katarina Gajdova - Market Analyst

Tel: +43 1 585 46 23 18

Fax: +43 1 5854623 -30

gajdova@interconnectionconsulting.com

Jan Hudak - Managing Director


Tel: +43 1 585 46 23 10

Fax: +43 1 5854623 30

hudak@interconnectionconsulting.com

Interconnection Consulting
Vienna • Oberstdorf • Lviv • Bratislava • Buenos Aires

www.interconnectionconsulting.com





## Yes, we would like to order the IC Market Tracking® Office Furniture in Europe 2021

(Please, print out the order form and mark your desired products)

Please choose from the available countries							
Western Europe							
□ Austria	□ Spain	□ Denmark		□ Belgium &			
Germany	□Italy	☐ Finland		Luxembourg			
☐ Switzerland	□uĸ	□Norway					
France	Netherlands	Sweden					
Central & Eastern Europe							
□ Poland	Czech Republic	□Bulgaria					
□ Slovakia	Hungary	Ukraine					
□ Slovenia	Romania	Russia					
☐ Single Country				EUR 1.950			
_							
_	e						
_							
Ü							
			Single Issue	Subscription*			
25% price advantage				✓			
IC Cockpit - Online Dashboar	rd Solution		<b>√</b>	✓			
Full Flexibility – Within the sur country reports can be change	n of the subscription available ed without any additional costs			✓			
Web-Conference with the ana			✓				



	l in the data completely)	(necessary if different from the billing address)		
Company:		Company:	-	
Name:		Name:		
Address:		Address:		
Post Code/Zip:		Post Code/Zip:		
Country:		Country:		
VAT identification num	mber:			
E-Mail:		E-Mail:		
Date	Name	Signature		

#### \*Subscription:

The price is the individual price for at least two orders of the study (order year and the following year). Price changes must be announced by Interconnection at least six weeks before 31" December. The subscription can be cancelled after two purchases of the study, but not later than 31st December in the year in which the last study has been received. If the subscription is not cancelled, it is extended by one more year.

The price includes access to an online dashboard for 12 months in case of single issue or for the duration of the subscription in case of a subscription.

#### **General Terms of Business**

Payable on receipt of invoice without discount.

Any disputes arising will be settled before a competent court of law in Vienna. We apply Austrian law.

The report purchased is based on a specific methodology, which description is available for the customer on request and which fulfillment is the basis of this contract.

We claim copyright protection for the work. Distribution to third parties, duplication, publication or revision, even in part, is not permitted. In case of violation the company or persons placing the order agrees to pay a contract penalty of one hundred thousand Euros in each case.

All prices shown exclude sales tax.

Interconnection reserves the right to use the clients' logo as reference until written revocation.