





IC Market Forecast Curtain Wall Facades in Europe 2019

IC Market Forecast® Curtain Wall Facades



Content

Benefit	Page 03
Market Structure	Page 04
Methodology	Page 08
Content of the Report	Page 11
Examples	Page 12
Prices	Page 17
References	Page 18
Contact	Page 21
Order Form	Page 22

Your Benefits at a Glance



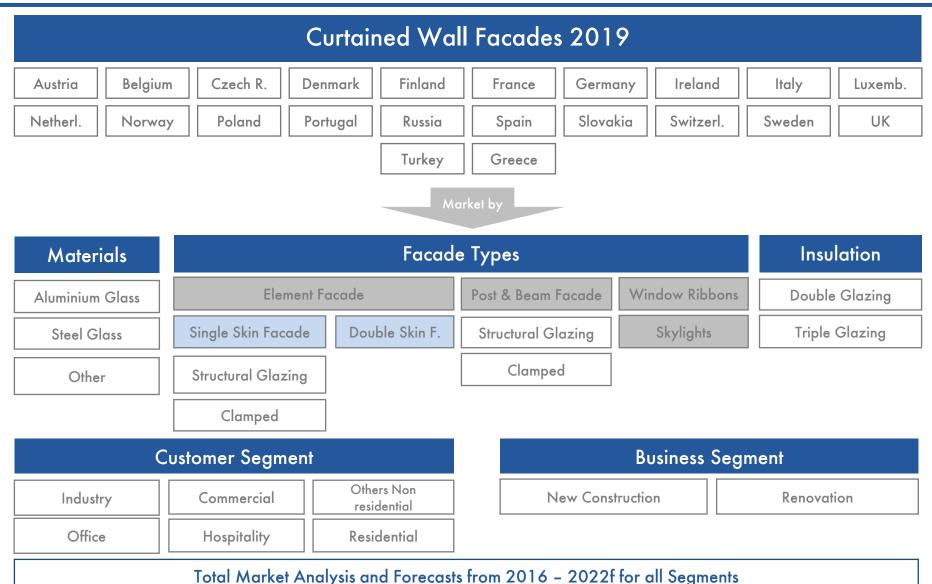
Your Benefits

- ✓ Overview of the development of the total market and the individual Segments.
- ✓ Market Forecasts for all product segments and regions for the upcoming three years, based on our econometric models.
- ✓ Awareness of Market Development:
 - Total Market
 - Regional Markets
 - Façade Types
 - Material Types and Business Segments
- ✓ Information about the most important Factors of Influence
- Graphic Presentation of the results facilitates the development of your own strategies.



Market Structure





Definitions and Demarcations



Materials

Turnover is stated in Mio. Euro. Values are always Net-Turnovers (No-List-Prices) discounts included. Quantity in 1.000 m²

Aluminium Glas

Glass with Aluminium Fixing System

Steel Glass

Glass with Steel Fixing System

Other

Glass with Non-Aluminium or Steel fixing Systems (PVC, Wood, etc...)

Facade Types

Turnover is stated in Mio. Euro. Values are always Net-Turnovers (No-List-Prices) discounts included. Quantity in 1.000 m²

Element Facade

Structural Glazing

Curtained Wall Fixing System based on silicone sealant.

Clamped

Other Type of Fixing Systems (Cap Systems, etc...)

Post & Beam Facade

Structural Glazing

Curtained Wall Fixing System based on silicone sealant.

Clamped

Other Type of Fixing Systems (Cap Systems, etc...)



Not included: Conventional Facades, Rainscreen Cladding, Sandwich Elements

Definition and Demarcation



Insulation

Double Glazing

Triple glazing

Glass Facades with two consecutively installed Glass Panels

Glass Facades with three consecutively installed Glass Panels

Business Segment

New Construction

Renovation

Curtained Facades in newly built buildings

Renovation of the Building and installing new Facades



Definition and Demarcation



Customer Segment

Hospitality

Buildings such as hospitals, restaurants, hotels, etc.

Commercial

Buildings mainly used for commerce, trade and related services, such as shopping centres, banks, etc.

Offices

Offices include buildings for administration

Industrial

Industrial buildings are designed to house industrial operations and provide the necessary conditions.

Others non residential

Other buildings comprise public, religious, amusement, sport, recreational and community buildings, non-residential farm buildings, etc

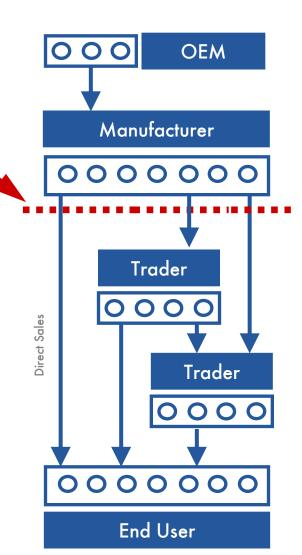
Residential

Residential buildings

Methodology

Interconnection measures the total sales at street prices without VAT per branch to the first buyer (without OEM)

Sales are segmented by the first distribution partner.



The basis for the analysis were interviews conducted with the most important manufacturers of the branches, who donated information through written questionnaires or telephone interviews. In return, cooperating companies receive parts for free, which guarantees a high rate of return.

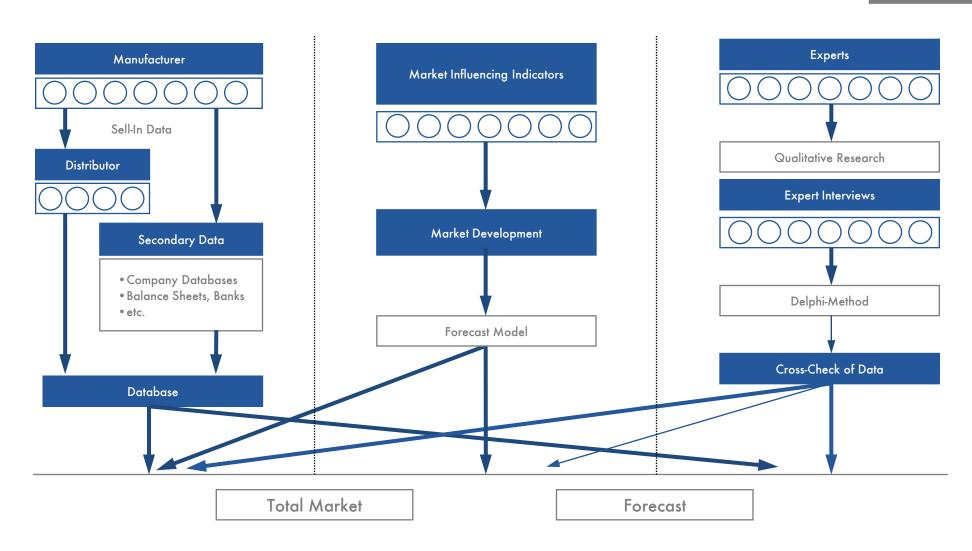
Interviews with distributors and specialised dealers act as a cross-check of the data. In addition, investigations of listings and average prices are carried out.

Base of Primary Research by Manufacturers & Experts



Description Structure of Survey Methodology

Methodology

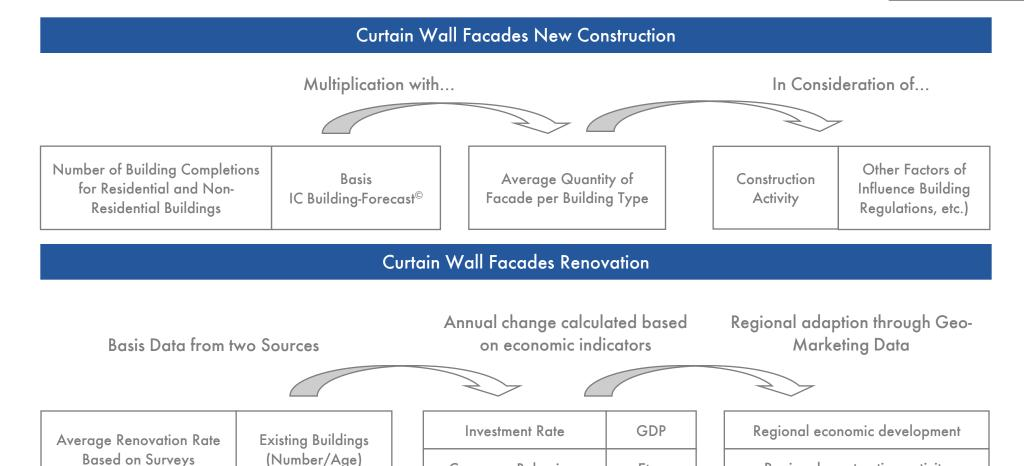


Calculation and Forecasting Model



Regional construction activity

Methodology



© Interconnection S.10

Consumer Behaviour

Etc..

Contents of the IC Market Forecast® Curtain Wall Facades



The IC Market Forecast® is modularly built and consists of the following sections:

Content

- The Introduction shows the definition and demarcation of product groups, regions, and methodology as well as the objectives of the study.
- The Executive Summary gives a short overview of the results of the study and analyses key facts.
- As an introduction key factors influencing the market are analyzed in the Economic Environment: You will find the most important data on main economic indicators, etc.
- The Total Market Analysis shows the development of the market surveyed by value and quantity in different dimensions, such as regions, product groups, and ways of distribution. A forecast for the next years is an essential part of this analysis.

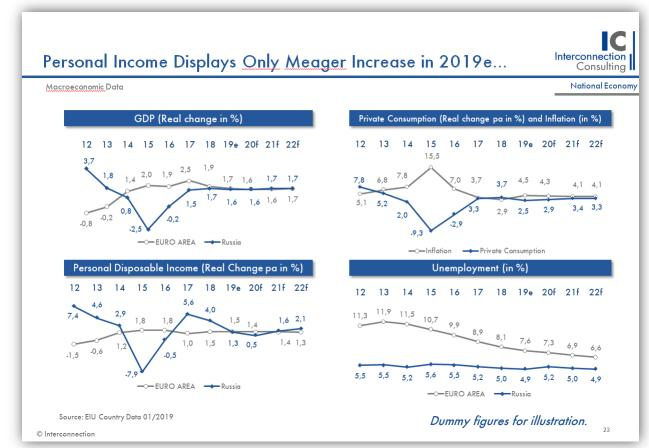
Finally, all data are documented in the table section, also called Facts & Figures. Here you will find all absolute and relative sales figures of the top companies in order to check our results. Company profiles provide you with further practical information on the main companies in the market.

Market Influencing Indicators



Sample Charts

- Overview of the development of relevant micro- and macro economical market influencing factors for the total European Area as well as for separately examined regions.
- This sample chart shows dummy figures.

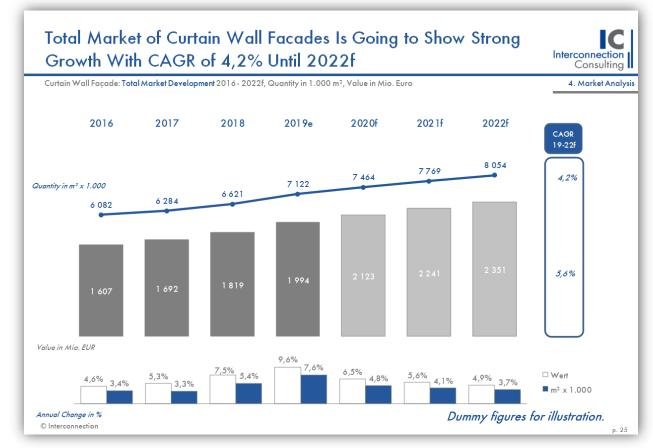


Total Market Development and Forecast



Sample Charts

- Overview of the total market development in terms of value and quantity including forecasts for the next three years for all analyzed segments
- This chart shows dummy figures.

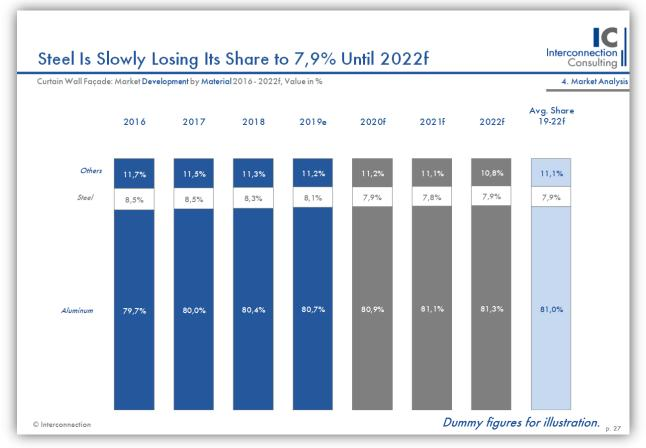






Sample Charts

- Overview of the distribution of material types, facade types, etc. as well as a forecast for the upcoming three years about their development.
- This sample chart shows dummy figures.

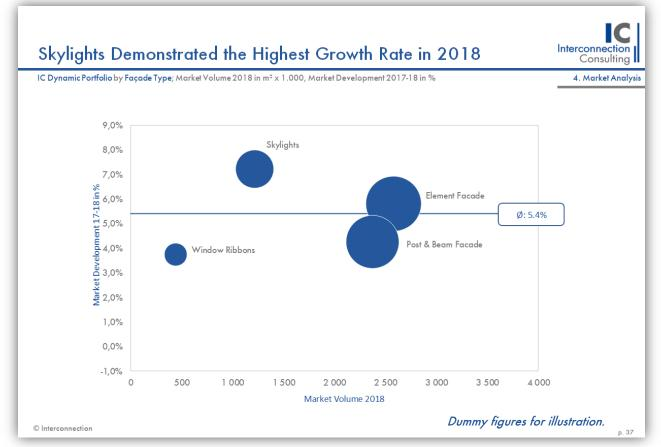






Sample Charts

- Strategic analysis of the market potential for material types, facade types, etc.
- This sample chart shows dummy figures.



IC Cockpit-Solution Online Tool with Interactive Dashboards Presenting the Data



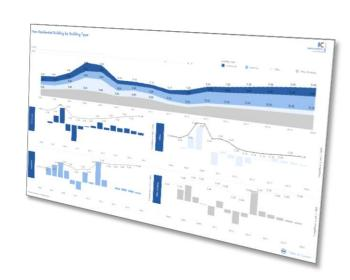
IC Cockpit

A picture says more than 1000 words

 Complex correlations are visualized in the form of geo-, tree maps, bars etc.

Interactive Dashboards

• Use interactive dashboards for quick implementation of the data, for potential estimations, for sales control, for success measurement etc.



Easy online accesability

- Market data are available wherever you have internet access.
- You can also export the data as .jpg, .csv or .pdf file

IC Market Forecast® Curtain Wall Facades in Europe 2019



Prices & Conditions

	Subscription	on* Si	ngle Issue	Scale of Discounts					
Single Country	€ 1,950			€ 5.000		-5%			
Europe (excl. Russia)**	€ 32,760	0 +25%	for Single Issues	€ 10.000 € 15.000		-10% -15%			
Total (incl. Russia)**	€ 34,320	0			€ 20.000)	-20%	
			,						
Available Countries AUT	BEL CZK	DEN ESP	FIN FRA	GER	IRL	ITA	GRE		
LUX	NED NOR	POL POR	RUS SWE	SUI	SVK	UK	TUR		

Price includes an interactive PDF Document. All prices shown exclude sales tax.

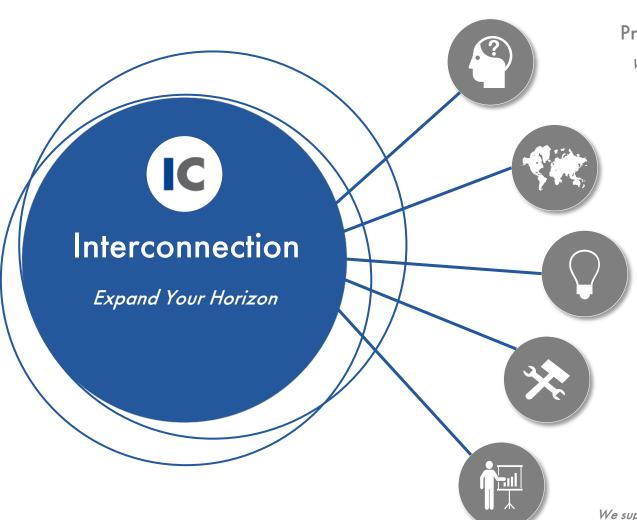
^{*} Subscription: 20% price advantage compared to single issue. The subscription can be cancelled after two purchases of the study, but not later than 31st December in the year in which the last study has been received. If the subscription is not cancelled, it is extended by one more year. The price is the individual price for at least two orders of the study (order year and the following year). Price changes must be announced by Interconnection at least six weeks before 31st December.

^{**}Package Price taking the scale of discounts already into account.

Interconnection Provides Data for Corporate Decisions



About Interconnection



Problem Solving Competence

We know the efficient tools to solve your problems/questions

International Focus

Offices in Vienna, Bratislava, Lviv and Buenos Aires

Industry Competence

Industry competence due to longtime experience and regularly conducted studies

Methodology Know-How

Variety of tools for different questions and market characteristics

Consulting - Strategy-Workshops

We support you deriving strategies and actions from the research results

© Interconnection Consulting \$.18

Our Market-Intelligence Tools



Market Intelligence



© Interconnection Consulting

Selected References of our Market Reports



References

"IC is a constant tutor in the evaluation of markets and offers a helpful decision basis."

Hr. Bernd Blümmers, Saint-Gobain Solar Systems

























For further questions, please do not hesitate to contact us!

Interconnection Consulting

Getreidemarkt 1, A-1060 Wien

Ernst Rumpeltes - Head of Market Intelligence

Tel: +38 0 3226124 -11

Fax: +43 1 5854623 -30

smolskyi@interconnectionconsulting.com

Dr. Frederik Lehner - Managing Director

Tel: +43 1 5854623 -11

Fax: +43 1 5854623 -30

lehner@interconnectionconsulting.com

Interconnection Consulting | Vienna • Oberstdorf • Lviv • Bratislava

www.interconnectionconsulting.com



FAX: +43 1 585 46 23 30

E-Mail: office@interconnectionconsulting.com



Yes, we would like to order the IC Report Type® Report Title

(Please, print out the order form and mark your desired products)

Please choose from the available countries						
□ Austria	☐ Ireland		Е	□ Spain		
☐ Belgium	□ Italy			□ Slovakia		
Czech Republic	Luxembourg		☐ Switzerland			
□ Denmark	□ Netherlands		☐ Sweden			
☐ Finland	Norway		□ uk			
☐ France	□ Poland		☐ Turkey			
☐ Germany	☐ Portugal					
Greece	☐ Russia					
□ Subscription*			E	UR 1,950.	- / Country	
☐ Single Issue			E	EUR 2,438 / Cour		
			Single Issu	е	Subscription*	
20% price advantage					✓	
IC Cockpit - Online Dashboard Solution			√		✓	
Interactive PDF			√		✓	
Full Flexibility – Within the sum of the subscriptio country reports can be changed without any add					✓	
Web-Conference with the analyst free of charge					✓	
Billing Address: (please fill in the data completely)		(necessary i	Delivery A f different fro		g address)	
Company:		Company:				
Name:		Name:				
Address:		Address:				
Post Code/Zip:		Post Code/Zip: _				
Country:		Country:				
VAT identification number:						
E-Mail:		E-Mail:				
Date Name			Signatu	re		

FAX: +43 1 585 46 23 30

E-Mail: office@interconnectionconsulting.com



*Subscription:

The price is the individual price for at least two orders of the study (order year and the following year). Price changes must be announced by Interconnection at least six weeks before 31" December. The subscription can be cancelled after two purchases of the study, but not later than 31st December in the year in which the last study has been received. If the subscription is not cancelled, it is extended by one more year.

Terms of Payment

Payable after receipt of invoice without discount or via Credit Card. General terms of business apply, as agreed; any disputes arising will be settled before a competent Vienna court of law. We claim copyright protection for the work. Distribution to third parties, duplication, pub-lication or revision, even in part, is not permitted. In case of violation the company or persons placing the order agree to pay a contract penalty of one hundred thousand Euros in each case. All prices shown exclude sales tax. Interconnection reserves the right to use the clients logo as reference until revocation.

Scale of discounts

from 5,000.- EUR 5% from 10,000.- EUR 10% from 15,000.- EUR 15% from 20,000.- EUR 20%