





IC Market Forecast® Interior Sun Protection

www.interconnectionconsulting.com

What Do You Get - Your Benefits at a Glance

*

Content of the Report



Benefits

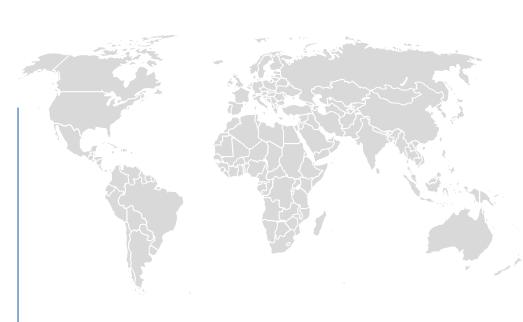
Market Data, Insights and Expertise...

MARKET ANALYSIS

- Historical market data from 2015 2020 for the total market development as well as
 - Product Type
 - Business Segment
 - Motorization
 - Distribution Channels
- Forecasts from 2021 2024 for the total market as well as each analyzed product group and segment
- Annually updates of the data

MARKET DRIVERS

- Analysis of the most relevant market drivers such as GDP, building forecast data, disposable incomes, public spending, labor market, demographics, etc.
- Continuous updates of the data



Market & Competition Analysis



What Do You Get - Your Benefits at a Glance

Presentation of the Data and Deliverables



Benefits

Market Intelligence Tool Access and Deliverables

ONLINE-COCKPITS

- Online Dashboard-Tool including all data of the report enabling your individual and specific analysis
- User-friendly and intuitive operation of the dashboards
- Online access to the dashboards with all devices (PC, Laptops, Smartphone, Tablet, ...) everywhere, every time
- Download and extract of the data from the dashboards

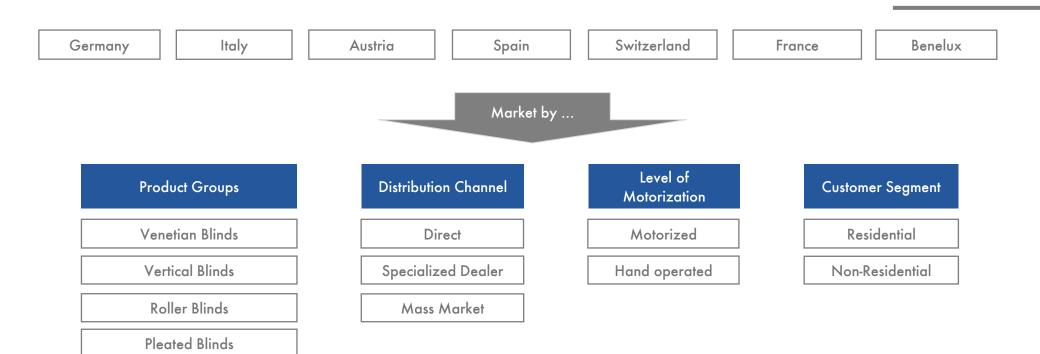
EXECUTIVE REPORTS

- PDF report including key facts of the report and background information about forecasts, trends and the competitive landscape
- Infographics summarizing the market and providing regional comparisons and contrasts



Market Structure

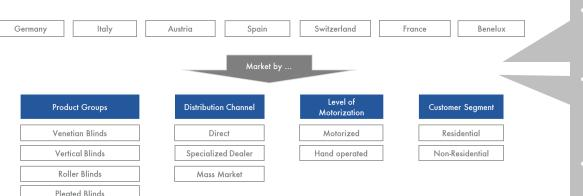




For each segment the total market and market shares of the top players for the last two years and forecasts for the next three years are available in the study

Market Structure - Interpretation





- Market data is available for each country separately as well as aggregated for the country package purchased.
- Each country report includes data for product groups, separately as well as aggregated for the total market in terms of value and quantity
- The total market is broken down by Motorization, Distribution Segments, Customer Segments.
 - ⇒ For instance the total amount of Textile Interior elements is divided by direct, specialized dealer, mass market, as well as by residential and non-residential, etc.
- For Germany, we also provide a full Competition Analysis with market shares development of the main companies for each product group

The Unique Mix of Methods and Approaches for Reliable Market Analysis



Methodology



The analysis measures Sell-In data. Sales from the manufacturer to the first distribution partner. OEMs are not taken into account.



Basis of the analysis are surveys electronic questionnaires and telephone interviews - with the most important manufacturer as well as interviews with industry experts.



Industry relevant market drivers are taken into account in a market calculation model to determine the total market volume and forecasts.

The strong focus on interviews within the industry is clearly our USP "Only who talks with the industry knows what's going on!"

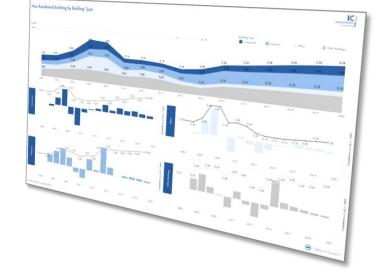


IC Cockpit

A picture says more than 1000 words • Complex correlations are visualized in the form of geo-, tree maps, bars etc.

Interactive Dashboards

• Use interactive dashboards for quick implementation of the data, for potential estimations, for sales control, for success measurement etc.



Easy online accesibility

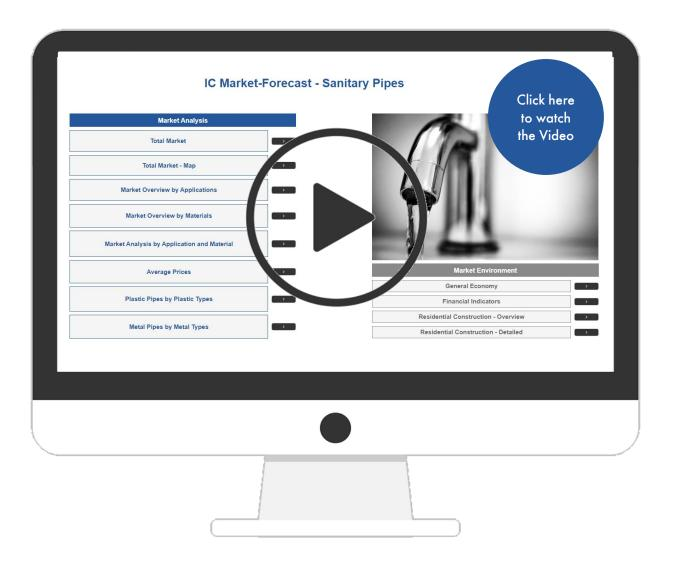
- Market data are available wherever you have internet access
- You can also export the data as .jpg, .csv or .pdf file

In case of purchase exceeding \in 5.000,- (net), the price of Tableau cockpit is waived as well as for any subscription order exceeding 2 countries or regions. For all other options, price for Tableau cockpit costs \in 500,-.

Usability of the Market Intelligence Tool Let's Put it in a Video...



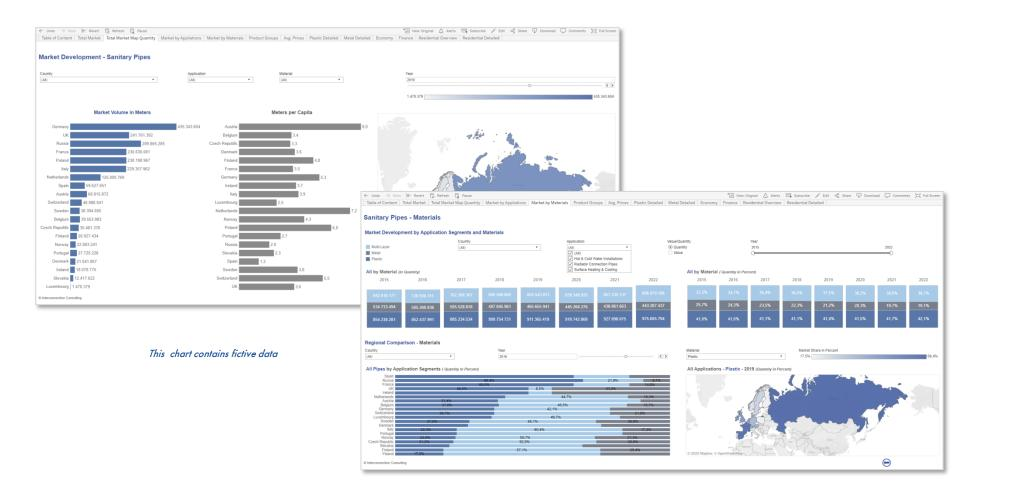
IC Cockpit



Sample Cockpits for Market Analysis Data



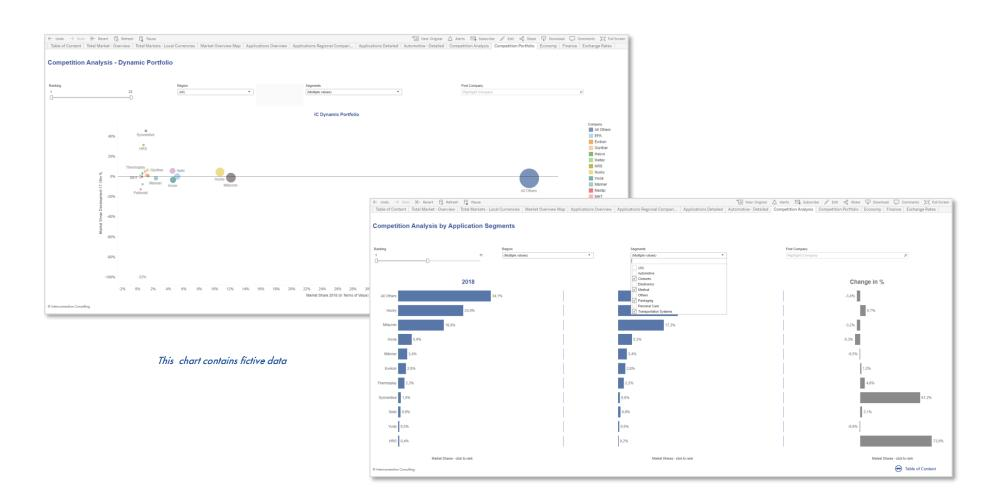
IC Cockpit



Sample Cockpits for Competition Data



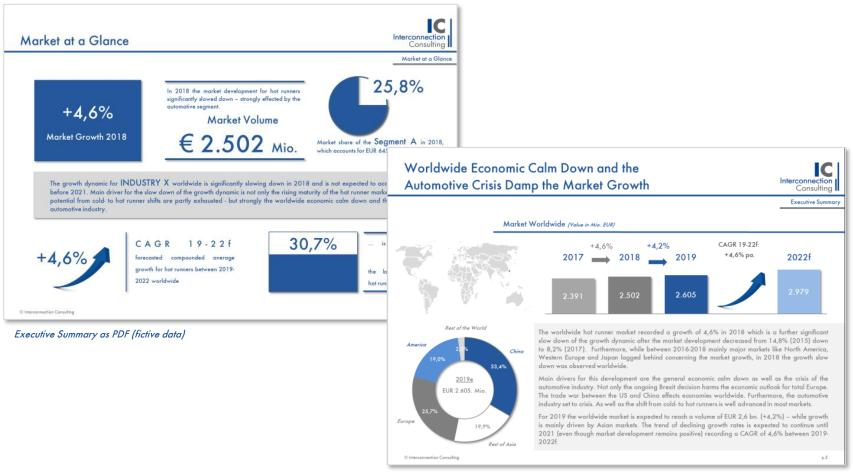
IC Cockpit



Additional Deliverables - Executive Summary



Sample Charts



Executive Summary as PDF (fictive data)

Investment Plan for Your Market Research

IC Market Forecast[®] Interior Sun Protection in Europe

* Subscription: 25% price advantage compared to single issue. The subscription can be cancelled after two purchases of the study, but not later than 31st December in the year in which the last study has been received. If the subscription is not cancelled, it is automatically extended by one more year. The price is the individual price for each year. Price changes must be announced by Interconnection at least six weeks before 31st December.

Package Price taking the scale of discounts already into account. * *

In case of purchase exceeding € 5.000,- (net), the price of Tableau cockpit is included as well as for any subscription order exceeding 2 countries or regions. For all other options, license costs for Tableau cockpits are € 500,-/license.



Prices & Conditions

Subscription* Single Issue +25% for Single Issues Europe TOP 7** € 9.555,-Single Country € 1.950,-**Available Countries** GER FR AUT ITA CH ESP Benelux



References

"IC is a constant tutor in the evaluation of markets and offers a helpful decision basis."

Herr Bernd Blümmers

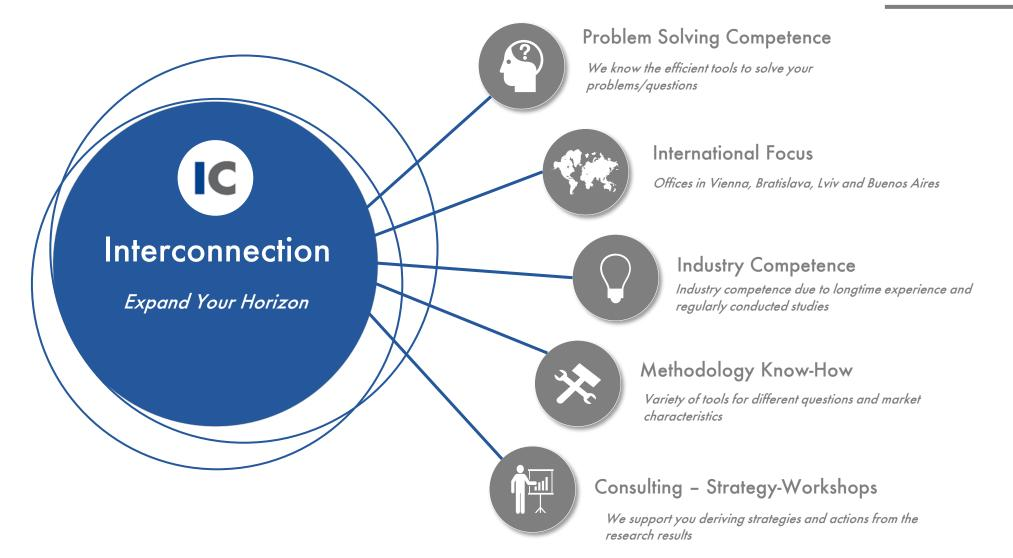
General Manager, Saint-Gobain Solar Systems Central Europe



Interconnection Provides Data for Corporate Decisions



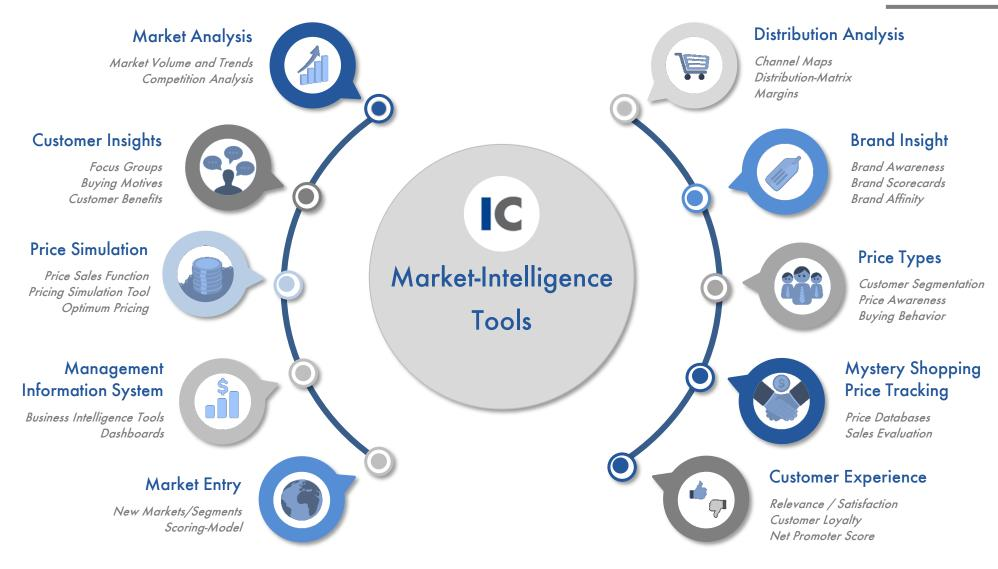
Interconnection



Our Market-Intelligence Tools



Interconnection





Contact



If there are any questions please do not hesitate to contact us!

Interconnection Consulting Getreidemarkt 1, A-1060 Wien

Dr. Stefano Armandi– Market Analyst Tel: +43 1 5854623 -54 Fax: +43 1 5854623 -30 armandi@interconnectionconsulting.com

Dr. Frederik Lehner – Managing Director Tel: +43 1 5854623 -11 Fax: +43 1 5854623 -30 lehner@interconnectionconsulting.com

Interconnection Consulting Vienna • Bratislava • Lviv • Buenos Aires • Oberstdorf

www.interconnectionconsulting.com